Nipper & Starfish Nipper Enrolment Instructions

for New Members



Nipper & Starfish Nipper applications **open on the 1**st **of August**. Places are limited and will be offered on a first come, first served basis. Applications will close **on the 30th of November** unless the program is full prior to this.

To enrol you must sign up for a **Family Membership**. If you sign up and pay for a Family Membership and then are unable to enrol in Nippers due to place availability, we will refund any fees paid as soon as practicable.

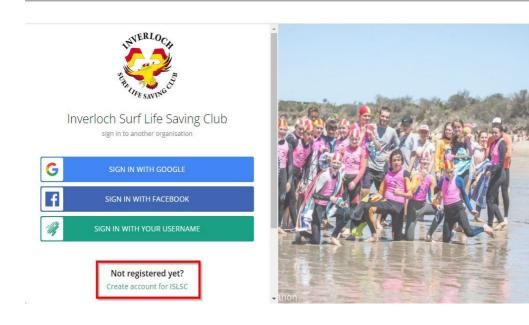
Members over the age of 18 must provide a valid **Working With Children Check** to join.

Click the button below to access the Membership Application:

Membership App

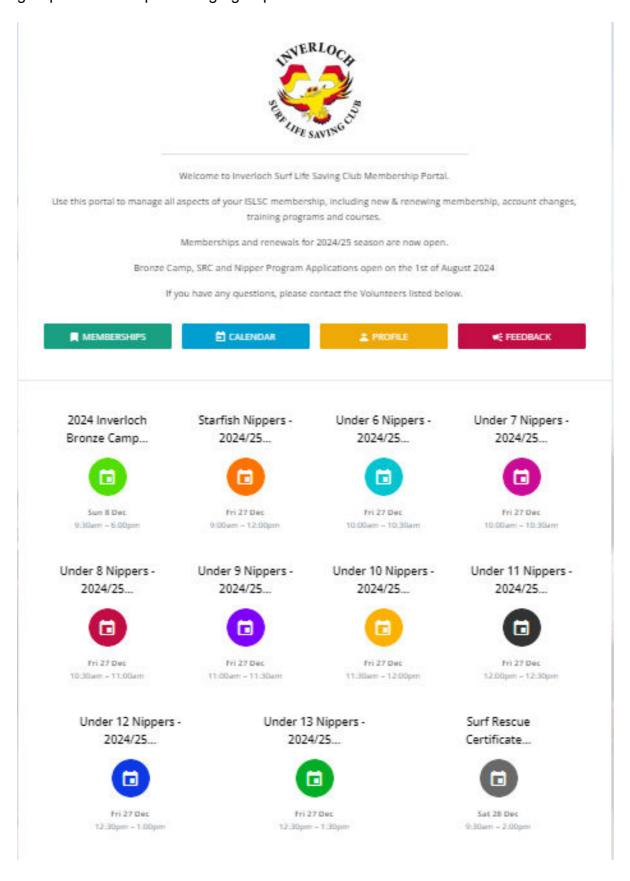
Step 1) Sign Up for your Family Membership

- Launch the application.
- Click "Create Account for ISLSC"
- Follow the prompts to create your membership and add your family members
- Make sure you select membership type "Family (Under 18)" for all Nippers



Step 3) Selecting Nipper Events & Age Groups

Once you have completed your membership application, return to the home screen. Click on the Nippers age group you wish to enrol in. Starfish Nippers only has one group and is not split into age groups.



Please Note:

 You must enrol in the correct age group. Age group dates of birth ranges are as follows:

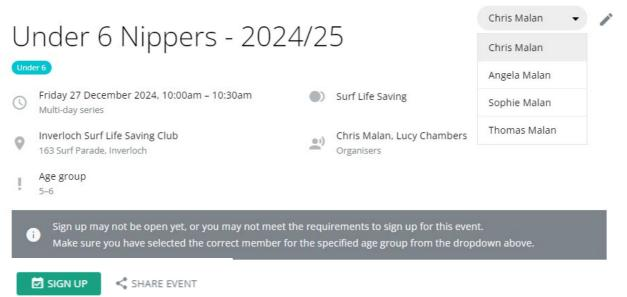
Age Group	Date of birth ranges
U6	1/10/2018- 30/09/2019
U7	1/10/2017 – 30/09/2018
U8	1/10/2016 – 30/09/2017
U9	1/10/2015 — 30/09/2016
U10	1/10/2014 - 30/09/2015
U11	1/10/2013 - 30/09/2014
U12	1/10/2012 - 30/09/2013
U13	1/10/2011 – 30/09/2012

Step 4) Completing Enrolment

After selecting the relevant Age Group, the detail event screen will be shown. Select the name of the child you with to enrol from the dropdown menu.

If the child you have chosen is eligible, the **SIGN UP** button will appear. If the SIGN UP button does not appear, it means that the event is not yet open for enrolments OR the person selected is not eligible to enrol.





Click the **SIGN UP** button to complete the enrolment and pay fees. If you wish to enrol another participant, you will need to **repeat Step 3 & 4.**

HELP

If you get stuck & need help, please email membership@islsc.org.au with details of the issue. Please understand that we are volunteers with limited resources and response times may vary.

Other Important Information:

All Nipper related info including:

- FAQ's
- Volunteer Signup
- Water Safety Signup
- Preliminary Swim Requirements which must be completed prior to Nippers

Can be found here: https://islsc.org.au/lifesaving/education/nippers/

All Starfish Nipper related info including:

- FAQ's
- Volunteer Signup
- Water Safety Signup

Can be found here: https://islsc.org.au/lifesaving/education/starfish-nippers/

Preliminary Swim Requirements:

There are Preliminary Swim requirements which must be satisfied by participants prior to the start of the program. We will be running assessments on the 27th of December at the Surf Beach for all participants.

Alternatively, if you are unable to attend, follow the instructions here: https://islsc.org.au/lifesaving/education/nippers/preliminary-skills-evaluation/

Pink Vests & Club Caps

All participants must always wear pink vests and club caps during the program. These will be available for purchase at the uniform shop at advertised times. Keep an eye out on our Socials and Newsletters for opening times.